


BASF Finance Europe N.V. Arnhem, The Netherlands

Annual Report 2019





CONTENTS

		Page
FIN	ANCIAL REPORT	
1 2	Report of the Board of Directors Corporate Governance Statement 2019	4 7
FINA	ANCIAL STATEMENTS	
1 2 3 4 5 6 7	Balance sheet as of December 31, 2019 Profit and loss account for 2019 Cash flow statement for 2019 Notes to the financial statements Notes to the balance sheet as per December 31, 2019 Notes to the profit and loss account 2019 Other disclosure	9 10 11 12 17 26 27
ОТН	HER INFORMATION	
1 2	Provisions of the Articles of Association relating to profit appropriation Independent Auditor's Report	29 30



FINANCIAL REPORT



1 REPORT OF THE BOARD OF DIRECTORS

1.1 General information

BASF Finance Europe N.V. (hereinafter: the Company) is having its legal address in the Netherlands, Groningensingel 1, 6835 EA, Arnhem, is listed under number 09041351 in the Trade Register.

All amounts are in € x 1,000 or in US\$ x 1,000 unless otherwise stated.

The Company is a 100% subsidiary of BASF SE, Ludwigshafen, Germany.

The objective of the Company is to optimize the financial activities within BASF group companies in Europe. The core activities of the Company involve the forming of, financing of, participating in, managing of, supervision of and contribution of services to companies, as well as performing commercial, industrial and financial operations.

After a tender in 2017, the Company appointed Grant Thornton Accountants en Adviseurs B.V. ('Grant Thornton') as audit firm for the financial year 2017. Grant Thornton was also appointed for the audit for the financial year 2018. At the end of 2018, the Company was informed by Grant Thornton that they will convert their PIE license to a non-PIE permit in 2019 and for this reason are not able to audit the Annual Report 2019 of the Company.

In May 2019 the Company started a new tender. All audit firms that had a PIE license were invited to participate. In accordance with EU regulations, KPMG was not approached to participate in the tender. As a result of this tender, the recommendation and preference of the Supervisory Board, acting as an audit committee, was to mandate BDO Audit & Assurance B.V.

The Company has no employees and receives services through the staff of BASF Nederland B.V..

The Supervisory Board and the Board of Directors are each comprised of three natural persons. Since November 1, 2019, Mrs. B. Benecke has been appointed as successor of Mr. U.H. Loleit in the Supervisory Board. On the same date Mr. F. Wilhelmi has been appointed as successor of Mr. K.M. Morgenstern in the Board of Directors.

1.2 Debt Issuance Program

On September 7, 2007 the Company and BASF SE established their Debt Issuance Program (hereinafter: DIP or the Program). Under this DIP, the Company or BASF SE may issue one or more notes to a specific number of banks (so-called: Dealers). As of December 31, 2019, the maximum aggregate principal amount of notes which can be issued and outstanding under the Program is € 20,000,000. Notes issued by the Company under the DIP have the benefit of a guarantee provided by BASF SE. Notes will be issued in such denominations as may be agreed between the issuer and the relevant Dealer and as indicated in the applicable final terms. Notes issued under the DIP can be listed for trading on the regulated market of the Luxembourg Stock Exchange.

The DIP prospectus is updated annually.

Current notes overview at nominal value

Date	Interest rate	Nominal amount	Carrying amount		
			12/31/2019		
November 10, 2016	0.750%	€ 500,000	€ 495,561		
November 10, 2016	0.000%	€ 1,000,000	€ 998,820		
June 20, 2018	3.625%	US\$ 200,000	€ 177,436		
Total outstanding notes on December 31, 2019 € 1,671,817					

1.3 Result

The Company has completed the year with a negative result of € 1,868 (December 31, 2018: negative result of € 1,497). The result is negative due to the value adjustment of an internal loan receivable (loan 21) to fair value in 2016, which leads to an increase in yearly effective interest costs.

During the reporting period the Company did not use financial derivatives.

Annual Report 2019 Page 4 of 30



1.4 Risk report

The risk management goal of the Company is to identify and evaluate risks as early as possible and limit business losses by taking appropriate measures, thus avoiding risks that pose a threat to the continuity of the Company.

Management is not aware of any significant risks and uncertainties. Therefore, there are no improvement measures planned.

Financial risk

The management of currency and interest rate risks is conducted in the treasury department of BASF Nederland B.V., detailed BASF guidelines and procedures exist for dealing with financial risks.

Interest risk

Interest rate risks are the result of changes in prevailing market interest rates, which can cause a change in the present value of fixed-rate instruments, and changes in the interest payments of floating rate instruments. To hedge these risks the interest rates of the assets and the liabilities have the same base. This will offset the interest rate risk.

Liquidity risk

Risks from cash flow fluctuations are recognized in a timely manner as part of the liquidity planning. Uncertainties are taken into account by means of additional risk scenarios and the short-term updating of our liquidity planning. This means we can promptly take the necessary measures when required. The liquidity policy is determined by BASF SE.

Credit Risk

On an yearly basis the Company assesses the credit risk for counter parties within the BASF Group where there are loans granted at year-end. The Company so far has only granted loans to 100% group companies, which are classified as counter parties with low credit risk.

Foreign currency risk

Financial foreign currency risks are the result of the translation of receivables, liabilities and other monetary items. These risks are not hedged by using derivative instruments.

The Company is exposed to foreign exchange risk on liabilities and receivables denominated in a currency other than Euro, but these related risks are naturally hedged. In general, the Company strives to match foreign exchange risks of its assets and liabilities.

1.5 Financial data

Current ratio

The current ratio as per December 31, 2019 measured as Current Assets / Current Liabilities amounts to 1.019 (2018: 2.699).


Solvency ratio

The solvency ratio as per December 31, 2019 measured as Shareholders' Equity / Balance sheet total amounts to 0.006 (2018: 0.004).

The low solvency ratio results from the high amount of total liabilities. However, due to the fact that financial fixed assets and non current liabilities have the same duration with a fixed margin, the Company has limited risk with regards to solvency.

Notes issued by the Company under te DIP have the benefit of a guarantee provided by BASF SE.

Annual Report 2019 Page 5 of 30





Information on research and development

The Company does not conduct any research and development.

Outlook for 2020

When new applications for financing will be received during 2020, the Company will decide if, how and where to issue new notes or to take or provide new loans. The Company does not plan to have employees for 2020. The Company does not intend to make investments in 2020.

Corporate Governance

The Board of Directors is responsible for the establishment and adequate functioning of internal control in the Company. Consequently, the Board of Directors has implemented a range of processes designed to provide control by the Board of Directors over the Company's operations. These processes and procedures include measures regarding the general control environment as well as specific internal control measures. All these processes and procedures are aimed to ensuring a reasonable level of assurance that the Company has identified and managed its significant risks and that it meets the operational and financial objectives in compliance with applicable laws and regulations.

While the Board of Directors routinely works towards continuous improvement of the processes and procedures regarding financial reporting, the Board of Directors is of the opinion that, regarding financial reporting risks, the internal risk management and control systems:

- provide a reasonable level of assurance that the financial reporting in this annual report does not contain any errors of material importance;
- have worked properly in 2019.

The duty of the Board of Supervisory Directors shall be to supervise the policies of the Board of Directors and the general course of affairs of the Company and its affiliated business. It shall give advice to the Board of Directors, asked and un-asked for when performing their duties, the Supervisory Directors shall be guided by the interests of the Company and its affiliated business. For further details, see also "1.1 General Information".

Responsibility statement 1.6

In accordance with article 5:25c of the Financial Markets Supervision Act (Wet op het financeel toezicht), the Board of Directors confirms that to the best of its knowledge:

- the annual financial statements give a true and fair view of the assets, liabilities, financial position and profit and loss of the Company:
- the annual report gives a true and fair view of the position as per December 31, 2019 and the development during the financial year of the Company;

- the annual report describes the principal risks the C	company is facing.		
Arnhem, March 20, 2020			
I.J. Hoekstra (Director)	R.J. Holtermann (Director)		
F. Wilhelmi (Director)			

Annual Report 2019 Page 6 of 30



2 CORPORATE GOVERNANCE STATEMENT 2019

This is a corporate governance statement, as referred to in article 2a of the Dutch Decree on additional requirements for annual reports, as applicable to annual reports issued for fiscal years beginning on or after January 1, 2009 (the Dutch Corporate Governance Code).

The Corporate Governance Code does not apply, since the Company is unlisted.

Internal risk management and control systems

The information concerning the Company's main features of the internal risk management and control systems relating to the financial reporting process, as required by article 3a sub a of the Decree "Besluit nadere voorschriften Inhoud Bestuursverslag (Bib)", can be found in the section of the Report of the Board of Managing Directors Chapter 1 and is deemed to be included and repeated in this statement.

R.J. Holtermann (Director)

Arnhem, March 20, 2020

F. Wilhelmi (Director)

I.J. Hoekstra (Director)

Annual Report 2019 Page 7 of 30



FINANCIAL STATEMENTS



1 BALANCE SHEET AS OF DECEMBER 31, 2019

(before result appropriation)

		12/31/	2019	12/31/2	2018
		€ x 1,000	€ x 1,000	€ x 1,000	€ x 1,000
ASSETS					
FIXED ASSETS					
Financial fixed assets	(1)				
Loans to group companies			672,949		3,321,293
CURRENT ASSETS					
Other receivables	(2)		1,022,780		27,787
				-	
		;	1,695,729	=	3,349,080
SHAREHOLDERS' EQUITY	(3)				
Issued share capital Share premium reserve Other reserves Result of the year		2,087 10,477 -345 -1,868		2,087 10,477 1,152 -1,497	
			10,351		12,219
PROVISIONS	(4)		-		1,187
LONG-TERM LIABILITIES	(5)				
Non-current loans			681,997		3,325,377
CURRENT LIABILITIES	(6)				
Repayment obligation long-term debt Taxes and social securities Other current liabilities		998,820 577 3,984		- 10,297	
			1,003,381		10,297
			1,695,729	- -	3,349,080
		•		-	

Annual Report 2019 Page 9 of 30



2 PROFIT AND LOSS ACCOUNT FOR 2019

		201	9	201	8
		€ x 1,000	€ x 1,000	€ x 1,000	€ x 1,000
Interest and similar income	(7)	23,785		27,166	
Interest and similar charges	(8)	26,026		29,065	
Net financial income			-2,241	_	-1,899
General and administrative expense	(9)		174		172
Result from ordinary activities befo	ore	-		-	
tax			-2,415		-2,071
Tax on result from ordinary activities	(10)	_	547	_	574
Net result		-	-1,868	=	-1,497

Annual Report 2019 Page 10 of 30



3 CASH FLOW STATEMENT FOR 2019

The cash flow statement has been prepared using the indirect method.

	2	2019	2	2018
	€ x 1,000	€ x 1,000	€ x 1,000	€ x 1,000
Net cash flow from operating activities				
Result before taxation Adjustment interest result included	-2,415		-2,071	
in result before taxation Adjustment interest result for	-430		-769	
effective interest rate method	2,671		2,668	
Change in other working capital	89		41	404
		-85		-131
Interest paid	-30,259		-24,543	
Interest received	31.028		24,710	
Corporate income tax paid	-151		-223	
Net cash flow (used in) / from operating activi	ties	619 534		-56 -187
Issued Financial Assets			-169,147	
Repayment Financial Assets	1,650,000			
Net cash flow (used in) / from investing activit	ies	1,650,000		-169,147
Repayment Loans/Notes Dividend payment	-1,650,000		_	
Proceeds Loans/Notes			169,147	
Net cash flow (used in) / from financing activity	ties	-1,650,000		169,147
Changes in cash & cash equivalents		534		-187
The movement in the cash & cash equivalents ca as follows:	n be broken (down in the Current	account with gr	oup companies
Balance as at January 1		14,983		15,170
Movement during the financial year		534		-187
Balance as at December 31 (Note 2)		15,517		14,983

The comparative figures in the cash flow statement for 2018 are adjusted to give a better overview. In 2018 the subtotals of the "Net cash flow (used in)/from investing activities" and

Annual report 2019 Page 11 of 30

[&]quot;Net cash flow (used in)/from financing activities" were presented with a "minus" instead of a "plus" or vice versa.



4 NOTES TO THE FINANCIAL STATEMENTS

GENERAL

BASF Finance Europe N.V. (the Company) has been established per April 22, 1976. The first financial year started on April 22 and ended on December 31, 1976. The Company is having its legal address in the Netherlands, Groningensingel 1, 6835 EA, Arnhem, is listed under number 09041351 in the Trade Register. The financial year is from January 1, 2019 until December 31, 2019.

Activities

The activities of the Company involve the forming of, financing of, participating in, managing of, supervision of and contribution of services to companies, as well as performing commercial, industrial and financial operations.

Ownership

The financial statements of the Company are consolidated in the consolidated financial statements of BASF SE in Ludwigshafen, Germany, the ultimate parent company, which can be found on the website: https://www.basf.com. BASF Finance Europe N.V. is a 100% subsidiary of BASF SE, Ludwigshafen, Germany.

GENERAL ACCOUNTING PRINCIPLES FOR THE PREPARATION OF THE ANNUAL ACCOUNTS

The financial statements have been prepared in accordance with Title 9 Book 2 of the Netherlands Civil Code. These financial statements have been prepared on the basis of the going concern assumption.

Valuation of assets and liabilities and determination of the result takes place under the historical cost convention. Unless presented otherwise at the relevant principle for the specific balance sheet item, assets and liabilities are presented at nominal value.

An asset is recognized in the balance sheet when it is probable that the expected future economic benefits that are attributable to the asset will flow to the entity and the cost of the asset can be measured reliably. A liability is recognized in the balance sheet when it is expected to result in an outflow of resources embodying economic benefits and the amount of the obligation can be measured reliably.

An asset or liability that is recognized in the balance sheet, remains on the balance sheet if a transaction (with respect to the asset or liability) does not lead to a major change in the economic reality with respect to the asset or liability.

An asset or liability is no longer recognized in the balance sheet when a transaction results in all or substantially all rights to economic benefits and all or substantially all of the risks related to the asset or liability being transferred to a third party.

Annual Report 2019 Page 12 of 30



Management estimates

The preparation of the financial statements requires the management to form opinions and to make estimates and assumptions that influence the application of principles and the reported values of assets and liabilities and of income and expenditure. The actual results may differ from these estimates. Revisions of estimates are recognized in the period in which the estimate is revised and in future periods for which the revision has consequences.

The major estimations, management made, were regarding the credibility of the counter parties of the loan receivable and the determination of the fair value of the financial instruments.

Management investigated the credibility of the group companies who received a loan and concluded there is no reason for impairment of these loans.

The fair values of the loans represent the clean fair value excluding interest accruals. For the calculations the discount percentages out of Bloomberg for the secondary market yields were used to reflect BASF risk. The fair value of financial instruments other than the ones stated in the above table is close to the carrying amount.

Financial instruments

Financial instruments are both primary financial instruments, such as receivables and financial derivatives. For the principles of primary financial instruments, reference is made to the treatment per balance sheet item.

Financial instruments are recognized initially at fair value, including discounts/premium and any directly attributable transaction costs. If instruments are not subsequently measured at fair value with value changes recognized in the profit and loss account, any directly attributable transaction costs are included to the initial measurement.

Financial instruments include loans and (other) receivables, cash items, bonds/notes and other financing commitments.

The company has no derivative financial instruments embedded in contracts.

After initial recognition, financial instruments are valued in the manner described below.

Determination of Fair Value

A number of accounting principles and disclosures require the determination of fair values, for both financial and non-financial assets and liabilities.

The fair value of financial fixed assets is estimated on the basis of the expected and/or contractual cash flows. These cash flows are discounted at the market interest rates as at balance sheet date, including a margin representing the relevant risks involved.

If applicable, detailed information concerning the principles for determining the fair value is included in the section that specifically relates to the relevant asset or liability.

Annual Report 2019 Page 13 of 30



Loans granted, other receivables and cash and cash equivalents

Loans and receivables are measured after their initial valuation at amortized cost using the effective interest rate method, less impairment losses. The loans and receivables with a remaining time to maturity exceeding 12 months are presented as financial fixed assets. Interest income, based on the effective interest rate method, are accounted for in the interest and similar income within the income statement.

Notes issued, loans received and other payables

Notes, loans and other financial commitments are carried after their initial valuation at amortized cost using the effective interest rate method. The notes and loans with a remaining time to maturity exceeding 12 months are presented as non-current liabilities. Interest expense, based on the effective interest rate method, is accounted for in the interest and similar charges.

Translation of assets, liability and transactions denominated in foreign currency

Monetary assets and liabilities denominated in foreign currency are translated into the functional currency (Euro) at the balance sheet date at the exchange rate applying on that date. Non-monetary assets and liabilities in foreign currency that are stated at historical cost are translated into Euro at the applicable exchange rates on the transaction date. Translation gains and losses are taken to the profit and loss account as income and expenditure.

The Company granted loans to group companies, for the same amount and denominated in the same currency as the loans issued. As such, except for the applicable margin, foreign currency risks are passed on to group companies and do not have any impact on the results of the Company.

The balance sheet positions denominated in foreign currency are translated at the exchange rate on the balance sheet date.

In the profit and loss account foreign currency amounts are translated at monthly average rates. Foreign exchange gains and losses are included in interest and similar income.

PRINCIPLES FOR VALUATION OF ASSETS AND LIABILITIES

Financial fixed assets

Loans and other financial commitments are carried at amortized cost using the effective interest rate method. Interest income, based on the effective interest rate method, is accounted for under the interest and similar income from financing activities within the profit and loss account.

A financial asset and a financial liability are offset when the entity has a legally enforceable right to set off the financial asset and financial liability and the company has the firm intention to settle the balance on a net basis, or to settle the asset and the liability simultaneously.

If there is a transfer of a financial asset that does not qualify for derecognition in the balance sheet, the transferred asset and the associated liability are not offset.

Annual Report 2019 Page 14 of 30



Impairment of fixed assets

A financial asset is impaired if there is objective evidence of impairment as a result of one or more events that occurred after the initial recognition of the asset, with negative impact on the estimated future cash flows of that asset, which can be estimated reliably.

Objective evidence that financial assets are impaired includes default or delinquency by a debtor, indications that a debtor or issuer will enter bankruptcy, adverse changes in the payment status of borrowers or issuers, indications that a debtor or issuer is approaching bankruptcy, or the disappearance of an active market for a security.

The entity considers evidence of impairment for financial assets measured at amortised cost, loan and receivables both individually and on a portfolio basis. All individually significant assets are assessed individually for impairment. Those individually significant assets found not to be individually impaired and assets that are not individually significant are then collectively assessed for impairment by grouping together assets with similar risk characteristics.

In assessing collective impairment, the company uses historical trends of the probability of default, the timing of collections and the amount of loss incurred, adjusted for management's judgement as to whether current economic and credit conditions are such that the actual losses are likely to be greater or lesser than suggested by historical trends.

A previously recognised impairment loss is revered if the decrease of the impairment can be related objectively to an event occurring after the impairment was recognised. The reversal is limited to at most the amount required to measure the asset at its original amortised cost at the date of reversal had the impairment not been recognised.

An impairment loss in respect of a financial asset stated at amortised cost is calculated as the difference between its carrying amount and the present value of the estimated future cash flows discounted at the asset's original effective interest rate.

Losses are recognised in the profit and loss account and reflected in an allowance account against loans and receivables. Interest on the impaired asset continues to be recognised by using the asset's original effective interest rate.

Provisions

A provision is recognised when the company has a present obligation as a result of a past event, when it is probable that an outflow of resources embodying economic benefits will be required to settle the obligation, and a reliable estimate can be made of the amount of the obligation. Provisions are valued at nominal value.

Long-term liabilities

Long-term and current liabilities and other financial commitments are stated after their initial recognition at amortized cost on the basis of the effective interest rate method.

Redemption payments regarding long-term liabilities that are due next year, are presented under current liabilities.

Annual Report 2019 Page 15 of 30



PRINCIPLES FOR THE DETERMINATION OF THE RESULT

Determination of the result

Interest income and expenses are accounted for on accrual basis. Profit is only included when realized on the balance sheet date. Losses originating before the end of the financial year are taken into account if they have become known before preparation of the financial statements.

Interest and similar income

Interest income is recognized in the profit and loss account on an accrual basis, using the effective interest rate method. Interest expenses and similar charges are recognized in the period to which they belong. Premium, discount and redemption premiums are recognized as interest expense in the period to which they belong. The allocation of these interest expenses and the interest income on the loan is the effective interest rate that is recognized in the profit and loss account. On the balance sheet, the amortized value of the debt(s) is recognized (on balance). The amounts of the premium that are not yet recognized in the profit and loss account and the redemption premiums already recognized in the profit and loss account, are recognized as an increase in debt(s) to which they relate. Amounts of the debt(s) to which they relate.

Taxes

Corporate income tax expense comprises current and deferred tax. Corporate income tax expense is recognized in profit or loss except to the extent that it relates to items recognized directly in equity, in which case it is recognized in equity.

Current tax is the expected tax payable on the taxable income for the year, using tax rates enacted or substantively enacted at the reporting date, and any adjustment to tax payable in respect of previous years.

Deferred tax is recognized for temporary differences between the carrying amounts of assets and liabilities in the financial statements and the carrying amounts for tax purposes. A deferred tax asset is recognized for future tax benefits, arising from temporary differences and for tax loss carry forwards to the extent that the tax benefits are likely to be realized.

Taxes on income are based on the result in the financial statements, taking into account the permanent differences between determinations of result according to the financial statements on the one hand and according to the fiscal determination of result on the other. Calculation is based on current tax rate.

PRINCIPLES FOR PREPARATION OF THE CASH FLOW STATEMENT

The cash flow statement is prepared using the indirect method. Cash flows in foreign currency are translated into euros using the weighted average exchange rates at the dates of the transactions.

The interest income and expense as well as the income tax are allocated to operating cash flows.

Transactions that do not result in exchange of cash and cash equivalents are not presented in the cash flow statement.

Annual Report 2019 Page 16 of 30



5 NOTES TO THE BALANCE SHEET AS PER DECEMBER 31, 2019

ASSETS

1. Financial fixed assets

	12/31/2019	12/31/2018
	€ x 1,000	€ x 1,000
Loans to group companies		
Loan 17, BASF Antwerpen N.V. Loan 18, BASF Antwerpen N.V. Loan 20, BASF Antwerpen N.V. Loan 21, BASF Antwerpen N.V.	- 495,516 -	900,000 750,000 494,901 1,002,399
Loan 22, BASF Nederland B.V.	177,433	173,993
	672,949	3,321,293
Loan 17, BASF Antwerpen N.V.	2019	2018
	€ x 1,000	€ x 1,000
Balance as of January 1 Repayment	900,000	900,000
Balance as of December 31		900,000

This loan has been granted on April 2, 2015 to BASF group company BASF Antwerpen N.V. for a total amount of € 900,000 and a term of 5 years. On December 31, 2018, the nominal interest rate amounts to 0.569%, based on 12-months Euribor plus an applicable spread of 0.760% according to the loan agreement. The loan was redeemed early in full on April 2, 2019.

Loan 18, BASF Antwerpen N.V.

Balance as of January 1	750,000	750,000
Repayment	-750,000	-
Balance as of December 31	-	750,000

This loan has been granted on May 7, 2015 to BASF group company BASF Antwerpen N.V. for a total amount of € 750,000 and a term of 5 years. On December 31, 2018, the nominal interest rate amounts to 0.571%, based on 12-months Euribor plus an applicable spread of 0.760% according to the loan agreement. The loan was redeemed early in full on May 7, 2019.

Annual Report 2019 Page 17 of 30



Loan 20, BASF Antwerpen N.V.

	2019	2018
	€ x 1,000	€ x 1,000
Balance as of January 1 Amortization of disagio	494,901 615	494,296 605
Balance as of December 31	495,516	494,901

Cumulative amortization of disagio as of December 31, 2019 amounts to € 1,901 (December 31, 2018 € 1,286).

This loan has been issued on November 10, 2016 to BASF group company BASF Antwerpen N.V. for a total amount of € 500,000 less disagio of € 6.385 and a term of 10 years. The nominal interest rate amounts to 0.750% per annum plus the applicable spread of 0.680% per annum. The all-in interest 2019 amounts to 1.569%. The loan shall be repaid in full on November 10, 2026.

Loan 21, BASF Antwerpen N.V.

Balance as of January 1	1,002,399	1,003,679
Amortization of agio	-1,286	-1,280
Reclassification to Short term	-1,001,113	-
Balance as of December 31		1,002,399

Cumulative amortization of agio as of December 31, 2019 amounts to € 4,016 (December 31, 2018 € 2.730).

This loan has been issued on November 10, 2016 to BASF group company BASF Antwerpen N.V. for a total amount of € 1,000,000 less disagio of € 5,490 and a term of 4 years. The nominal interest rate amounts to 0.000% per annum plus the applicable spread of 0.680% per annum. The loan shall be repaid in full on November 10, 2020. The loan is recognized initially at fair value plus any directly attributable transaction costs. The fair value is calculated based on the determined market rate of 0.550% at issuing date. The all-in interest amounts to 0.550%.

At issuing date the adjustment for the difference (€ 10,619) is recorded as share premium reserve, net of taxes.

Loan 22, BASF Nederland B.V.

Balance as of January 1	173,993	-
Initial valuation of issued loan	-	169,147
Amortization of disagio	96	49
FX result	3,344	4,797
Balance as of December 31	177,433	173,993

Cumulative amortization of disagio as of December 31, 2019 amounts to € 145 (December 31, 2018 € 49).

This loan has been issued on June 20, 2018 to BASF group company BASF Nederland B.V. for a total amount of US\$ 200,000 less disagio of US\$ 834 with the initial value of € 169,147 and a term of 7 years. The nominal interest rate amounts to 3.625% per annum plus the applicable spread of 0.640% per annum. The all-in interest 2019 amounts to 4.335% per annum. The loan shall be repaid in full on June 20, 2025.

Annual Report 2019 Page 18 of 30



CURRENT ASSETS

	12/31/2019	12/31/2018
	€ x 1,000	€ x 1,000
2. Other receivables		
Receivables from group companies Corporate income tax	1,022,692 88	27,710 77
	1,022,780	27,787
Receivables from group companies		
Interest receivable from group companies Current account with group companies Short-term portion Loan 21 BASF Antwerpen N.V.	6,062 15,517 1,001,113	12,727 14,983 -
	1,022,692	27,710

The accounts receivable from group companies and other receivables are due within one year.

The Company has a current account with BASF SE. The interest rate is based on Euro Overnight Index Average (EONIA) - 0.090% or + 0.140% depending on a debit or credit balance, with a minimum of 0%.

Annual Report 2019 Page 19 of 30



EQUITY AND LIABILITIES

3. SHAREHOLDERS' EQUITY

		Ordinary shares
		€ x 1,000
Balance as of January 1, 2019		2,087
Balance as of December 31, 2019		2,087
Authorized share capital ($x \in 1,-$), consists of ordinary shares Ordinary shares issued Nominal value per ordinary share ($x \in 1,-$)		2,086,875 46,375 45.00
	2019	2018
	€ x 1,000	€ x 1,000
Share premium reserve		
Balance as of January 1	10,477	10,477
Balance as of December 31	10,477	10,477

The share premium concerns the income from the issuing of shares in so far as this exceeds the nominal value of the shares (above par income).

During 2016 an amount of € 7,964 is added to the share premium reserve due to the adjustment of loan 21. This loan is initially recognized at fair value and the difference between nominal value loan and the calculated fair value is recognized as share premium reserve, net of taxes.

Other reserves

Balance as of January 1 Deduction from (addition to) other reserves	1,152 -1,497	2,477 -1,325
Balance as of December 31	-345	1,152
Popult of the year		
Result of the year		
Balance as of January 1	-1,497	-1,325
Addition to other reserves	1,497	1,325
	_	_
Unappropriated result	-1,868	-1,497
Balance as of December 31	-1,868	-1,497

Annual Report 2019 Page 20 of 30



4. PROVISIONS

Deferred tax liability


	2019	2018
	€ x 1,000	€ x 1,000
Balance as of January 1	1,187	1,906
Realized in the year Reclassification to Short term	-610 -577	-719 -
Balance as of December 31		1,187

This provision concerns the temporary differences between the valuation in the annual account and the tax valuation of assets and liabilities. The provision is calculated based on the applicable tax rates at 25%, according to the change in corporate tax rates as from 2019. The deferred tax liability relates to loan 21.

5. LONG-TERM LIABILITIES

12/31/2019	12/31/2018
€ x 1,000	€ x 1,000
9,000	9,000
-	900,000
-	750,000
495,561	494,936
-	997,447
177,436	173,994
681,997	3,325,377
	9,000 - - 495,561 - 177,436

Annual Report 2019 Page 21 of 30





	2019	2018
	€ x 1,000	€ x 1,000
Loan 13, BASF Ireland Ltd.		
Balance as of January 1	9,000	9,000
Balance as of December 31	9,000	9,000

Loan 13, BASF Ireland Ltd. is for a total amount of € 9,000 and consists of two parts of each € 4,500. The one part has a term of 5 years and will be repaid on December 16, 2021. As of December 31, 2019, the interest rate amounts to 0.388% (December 31, 2018: 0.529%), based on 12-months Euribor plus an applicable spread of 0.660%.

The other half of the loan would be matured on December 16, 2020, is early redeemed and the new loan is issued for the same principal amount of € 4,500 with new conditions and a term of 2 years. As of December 31, 2019, the interest rate amounts to 0.790% (December 31, 2018: 0%), based on 12-months Euribor plus an applicable spread of 0.790%. This part will be repaid on December 17, 2021.

Loan 14, BASF Nederland B.V.

Balance as of January 1 Repayment	900,000 -900,000	900,000
Balance as of December 31		900,000

On April 2, 2015 the Company took a loan from BASF group company BASF Nederland B.V. for a total amount of € 900,000 and a term of 5 years. On December 31, 2018, the nominal interest rate amounts to 0.539%, based on 12-months Euribor plus an applicable spread of 0.730% according to the loan agreement. The loan was redeemed early in full on April 2, 2019.

Loan 19, Cognis B.V.

Balance as of January 1	750,000	750,000
Movement	-	-
Repayment	-750,000	-
Balance as of December 31		750,000

On May 7, 2015 the Company took a loan from BASF group company Cognis B.V. for a total amount of € 750,000 and a term of 5 years. On December 31, 2018, the nominal interest rate amounts to 0.541%, based on 12-months Euribor plus an applicable spread of 0.730% according to the loan agreement. The loan was redeemed early in full on May 7, 2019.


Note 20, 0.75% EUR bond 2016-2026

Balance as of January 1	494,936	494,317
Amortization of disagio	625	619
Balance as of December 31	495,561	494,936

Cumulative amortization of disagio as of December 31, 2019 amounts to € 1,946 (December 31, 2018 € 1.321).

On November 10, 2016 the Company issued notes for a total amount of € 500,000 less a disagio and bank fees of € 6,385 through the banking group. The notes will be repaid in full on November 10, 2026. The interest amounts to 0.750% per annum (effective interest 0.884% per annum) and is paid annually. BASF SE is the guarantor for these notes.

Annual Report 2019 Page 22 of 30





	2019	2018
	€ x 1,000	€ x 1,000
Note 21, 0% EUR bond 2016-2020		
Balance as of January 1	997,447	996,075
Amortization of disagio	1,373	1,372
Reclassification to Short term	-998,820	-
Balance as of December 31		997,447

Cumulative amortization of disagio as of December 31, 2019 amounts to € 4,310 (December 31, 2018 € 2,937).

On November 10, 2016 the Company issued notes for a total amount of € 1,000,000 less a disagio and bank fees of € 5,490 through the banking group. The notes will be repaid on November 10, 2020. The interest amounts to 0.000% per annum (effective interest 0.138% per annum). BASF SE is the guarantor for these notes.

Note 22, 3.625% USD bond 2018-2025

Balance as of January 1	173,994	-
Initial valuation of issued loan	-	169,147
Amortization of disagio	98	50
FX result	3,344	4,797
Balance as of December 31	177,436	173,994

Cumulative amortization of disagio as of December 31, 2019 amounts to € 148 (December 31, 2018 € 50).

On June 20, 2018 the Company issued notes for a total amount of US\$ 200,000 less disagio of US\$ 834. The notes will be repaid on June 20, 2025. The interest amounts to 3.625% per annum (effective interest 3.694% per annum). BASF SE is the guarantor for these notes.

6. CURRENT LIABILITIES

The current liabilities are all due within one year.

	12/31/2019	12/31/2018
	€ x 1,000	€ x 1,000
Repayment obligation long-term debt		
Note 21, 0% EUR bond 2016-2020	998,820	
Taxes and social securities		
Short term portion deferred tax liability	577	
Other current liabilities		
Accruals and deferred income	3,984	10,297

Annual Report 2019 Page 23 of 30



OFF-BALANCE SHEET COMMITMENTS

General

During the normal course of business, the Company uses various financial instruments that expose the Company to market, credit and liquidity risks. The Company is exposed to these risks given the portfolio of interest-bearing receivables (mainly taken up in financial fixed assets and cash and cash equivalents), interest-bearing non-current and current liabilities (including bonds, notes and bank loans).

Credit risk

In 2019, 100% (2018: 100%) of the receivables of the Company were held with related parties, which are 100% (2018: 100%) concentrated with BASF Group companies.

In general, the management of the Company assesses and reviews credit risk for counterparties within the BASF Group.

Interest rate risk

The Company is exposed to interest rate risk regarding floating interest rates on receivables and liabilities, but these related risks are naturally hedged. In general, the Company strives to match interest rate risks of its assets and liabilities.

Derivative financial instruments may be used by the entity to hedge interest rate risks, if deemed necessary. Interest rate derivative financial instruments may be used to adjust the fixed or floating nature of the external notes or loans obtained to the desired profile. The interest rate policy is determined by BASF SE. In 2019 no derivative financial instruments are outstanding and no derivative instruments have been used during the reporting period.

The deviation in a spread of Loan 21, BASF Antwerpen N.V., that caused the negative result, only relates to the share premium and therefore has no cash flow effect.

Cash flow risk

The Company is currently not exposed to cash flow risk due to the intercompany financing structure. Any cash payment regarding loans payable are directly offset by a cash flow regarding the loans receivable.

Foreign currency risk

The Company is exposed to foreign exchange risk on liabilities and receivables denominated in a currency other than Euro, but these related risks are naturally hedged. In general, the Company strives to match foreign exchange risks of its assets and liabilities.

Foreign currency derivative financial instruments, mainly currency forwards and swaps, may be used to reduce the foreign currency risk arising on financing and funding transactions in foreign currencies.

Liquidity risk

Due to a cash-pooling agreement for all bank accounts of the Company with BASF SE, the Company has access to sufficient liquidity reserves so that there is no danger of liquidity risk even if an unexpected event has a negative financial impact on the Company's liquidity situation.

Annual Report 2019 Page 24 of 30



Fair Value

The fair value of the financial instruments stated on the balance sheet can be specified as follows:

Circumial flood assets	Fair value 12/31/2019	Book value 12/31/2019	Fair value 12/31/2018	Book value 12/31/2018
Financial fixed assets Loans to group companies	714,484	672,949	3,316,752	3,321,293
Financial current assets Loans to Group companies	1,001,113	1,001,113	0	0
Long term liabilities Notes/Loans payable	714,877	672,997	3,324,164	3,325,377
Current liabilities Notes/Loans payable	1,002,190	998,820	0	0

The fair values represent the clean fair value excluding interest accruals. For the calculations the discount percentages out of Bloomberg for the secondary market yields were used to reflect BASF risk. The fair value of financial instruments other than the ones stated in the above table is close to the carrying amount.

As per December 31, 2018, no derivative financial instruments were outstanding. As per December 31, 2019, no derivative financial instruments were outstanding.

Annual Report 2019 Page 25 of 30



6 NOTES TO THE PROFIT AND LOSS ACCOUNT 2019

	2019	2018
	€ x 1,000	€ x 1,000
7. Interest and similar income		
Loan 17, BASF Antwerpen N.V. Loan 18, BASF Antwerpen N.V. Loan 20, BASF Antwerpen N.V. Loan 21, BASF Antwerpen N.V.	1,294 1,502 7,762 5,511	5,381 4,510 7,755 5,519
Loan 22, BASF Nederland B.V.	7,716	4,001
	23,785	27,166
8. Interest and similar charges		
Loan 13, BASF Ireland Ltd. Loan 14, BASF Nederland B.V. Loan 19, Cognis B.V. Note 20, 0.75% EUR bond 2016-2026 Note 21, 0% EUR bond 2016-2020 Note 22, 3.625% USD bond 2018-2025 Guarantee fees to BASF SE	48 1,226 1,420 4,373 1,373 6,574 15,014 11,012 26,026	43 5,103 4,282 4,369 1,372 3,409 18,578 10,487 29,065
	<u> </u>	29,065

In accordance with RJ. 273.104 the guarantee fees are a part of the interest and similar charges.

Emoluments of directors and supervisory directors

The Company pays no remuneration and has not issued loans or advances to members of the Board of Directors and Supervisory Board.

Staff

During 2019 and 2018 the Company had no employees.


9. General and administrative expense

Other general expenses	174	172

The other general expenses substantially comprise consulting costs related to accounting, legal, finance and bank charges. They also comprise auditor's fees, non-recoverable VAT and other professional charges as well as service charges from BASF Nederland B.V.

With reference to Section 2:382a (3) of the Netherlands Civil Code the Company did not disclose the fees for the auditor as these are incorporated in the consolidated financial statements of BASF SE.

Annual Report 2019 Page 26 of 30





	2019	2018
	€ x 1,000	€ x 1,000
10. Tax on result from ordinary activities		
Corporate income tax	-63	-145
Movement of deferred tax liability	610	719
	547	574

Income tax expense consists of current and deferred corporate income tax. The effective tax rate of - 22.66% (December 31, 2018: - 27.70%) is not equal to the prevailing tax rates for 2019 (19% tax rate on the first € 200,000 of taxable profits, 25% tax rate for the rest) in the Netherlands.

The higher effective tax rate is the consequence of the depreciation of the initial fair value Loan 21 BASF Antwerpen N.V.

For tax purpose the effective tax rate is 25,05%.

11. Transactions with related parties

There were no reportable related party transactions with members of the Board of Directors. There are no transactions with related parties, except otherwise disclosed in this report.

Transactions with related parties are assumed when a relationship exists between the company and an natural person or entity that is affiliated with the company. This includes, amongst others, the relationship between the company and its group companies, shareholders, directors and key management personnel. Transactions are transfers of resources, services or obligations, regardless whether anything has been charged.

The Company has loans and receivables outstanding with the shareholder and other group companies. The terms and conditions are disclosed at the respective note.

7 OTHER DISCLOSURE

Post balance sheet events

No subsequent events occurred.

Appropriation of the result for the 2018 financial year

The annual accounts for 2018 were adopted by the General Meeting of Shareholders. The General Meeting of Shareholders has determined the appropriation of the result as it was proposed.

Recognition of the loss for 2019

The Board of Managing Directors proposes to deduct the 2019 result from the other reserves for an amount of € 1,868. The General Meeting of Shareholders will be asked to approve the appropriation of the 2019 result.

Annual Report 2019 Page 27 of 30



F. Wilhelmi (Director)

Signing of the financial statements

Arnhem, The Netherlands, March 20, 2020

Board of Directors for approval	Supervisory Board for approval
I.J. Hoekstra (Director)	O. Nussbaum (Chairman of the Supervisory Board)
R.J. Holtermann (Director)	B. Benecke (Member of the Supervisory Board)

C.M. Becx (Member of the Supervisory Board)

Annual Report 2019 Page 28 of 30



OTHER INFORMATION

1 Provisions of the Articles of Association relating to profit appropriation

In the articles of association (article 20) it is stated that profits of the company shall be at the disposal of the General Meeting of Shareholders. At the same time, the articles state that the Company may distribute profits only if and to the extent that its shareholders' equity is higher than the aggregate of the paid and called-up part of the issued capital and the reserves, which must be maintained by law.

The Company can only make payments to the shareholders in sofar as:

- the Company can continue to pay its outstanding debts after the distribution (the so-called distribution test), and;
- the shareholders' equity exceeds the legal reserves and statutory reserves under the articles of association to be maintained (the so-called balance sheet test).
 If not, the General Meeting of Shareholders shall not approve the distribution.

Annual Report 2019 29 of 30

BDO Audit & Assurance B.V. P.O. Box 71730, 1008 DE Amsterdam Krijgsman 9, 1186 DM Amstelveen The Netherlands

Independent auditor's report

To: the shareholders and Supervisory Board of BASF Finance Europe N.V.

Report on the audit of the financial statements 2019 included in the annual report

Our opinion

We have audited the financial statements 2019 of BASF Finance Europe N.V. ("the Company") based in Arnhem.

WE HAVE AUDITED	OUR OPINION
The financial statements comprise:	In our opinion, the accompanying financial
1. the balance sheet as at 31 December	statements give a true and fair view of the
2019;	financial position of BASF Finance Europe
2. the profit and loss account for 2019; and	N.V. as at 31 December 2019 and of its
3. the notes comprising of a summary of the	result for 2019 in accordance with Part 9 of
accounting policies and other explanatory	Book 2 of the Dutch Civil Code.
information.	

Basis for our opinion

We conducted our audit in accordance with Dutch law, including the Dutch Standards on Auditing. Our responsibilities under those standards are further described in the 'Our responsibilities for the audit of the financial statements' section of our report.

We are independent of BASF Finance Europe N.V. in accordance with the EU Regulation on specific requirements regarding statutory audit of public-interest entities, the "Wet toezicht accountantsorganisaties" (Wta, Audit firms supervision act), the "Verordening inzake de onafhankelijkheid van accountants bij assurance-opdrachten" (ViO, Code of Ethics for Professional Accountants, a regulation with respect to independence) and other relevant independence regulations in the Netherlands. Furthermore, we have complied with the "Verordening gedrags- en beroepsregels accountants" (VGBA, Dutch Code of Ethics).

We believe the audit evidence we have obtained is sufficient and appropriate to provide a basis for our opinion.



Materiality

Based on our professional judgement we determined the materiality for the financial statements as a whole at € 16,950,000. The materiality is based on a benchmark of total assets (representing 1% of reported total assets) which we consider to be one of the principal considerations of the users of the financial statements in assessing the financial performance of the Company. We have also taken into account misstatements and/or possible misstatements that in our opinion are material for the users of the financial statements for qualitative reasons.

We agreed with the Supervisory Board that misstatements in excess of € 848,000, which are identified during the audit, would be reported to them, as well as smaller misstatements that in our view must be reported on qualitative grounds.

Our key audit matters

Key audit matters are those matters that, in our professional judgement, were of most significance in our audit of the financial statements. We have communicated the key audit matter to the Supervisory Board. The key audit matter is not a comprehensive reflection of all matters discussed.

This matter was addressed in the context of our audit of the financial statements as a whole and in forming our opinion thereon, and we do not provide a separate opinion on this matter.

VALUATION OF LOANS

We consider the valuation of the loans, issued to BASF Antwerpen N.V. and BASF Nederland B.V. as disclosed in notes 1 and 2 of the financial statements, totally representing 98.7% of the balance sheet total, as a key audit matter. We identified this as a key audit matter due to the size of the loans issued and due to the material impact a possible impairment may have on the income statement. Initially, loans issued are recognized at its fair value and subsequently carried at amortized cost using the effective interest method.

Based on the impairment assessment performed by the Company, the Board of Managing Directors has concluded that no impairment is necessary as of year-end.

OUR AUDIT APPROACH

We have performed detailed audit procedures addressing the valuation of the loans issued to BASF Antwerpen N.V. and BASF Nederland B.V. We have performed the following audit procedures:

- Discussed the impairment analysis with the Board of Managing Directors and challenged the assumptions used.
- Analyzed if there have been any impairment triggers at an individual loan level.
- Inspected the financial statements as per 31 December 2018 of counterparties BASF Antwerpen N.V. and BASF Nederland B.V.
- Inspected the loan agreements entered into between the Company and BASF Antwerpen N.V. and BASF Nederland B.V.
- Reviewed the market values of the outstanding notes for indications of recoverability and creditworthiness.
- Reviewed news reports.
- Searched and evaluated the information for investors on the website of BASF SE.



Discussed the recent developments in the financial position and the cash flows of relevant group companies with the Board of Managing Directors.

Assessed the adequacy of the disclosures in the financial statements relating to the loans issued.

B. Report on other information included in the annual report

In addition to the financial statements and our auditor's report thereon, the annual report contains other information that consists of:

- the Report of the Board of Directors;
- ▶ the Corporate Governance Statement 2019; and
- ▶ other information as required by Part 9 of Book 2 of the Dutch Civil Code.

Based on the following procedures performed, we conclude that the other information:

- is consistent with the financial statements and does not contain material misstatements;
- contains the information as required by Part 9 of Book 2 of the Dutch Civil Code.

We have read the other information. Based on our knowledge and understanding obtained through our audit of the financial statements or otherwise, we have considered whether the other information contains material misstatements.

By performing these procedures, we comply with the requirements of Part 9 of Book 2 of the Dutch Civil Code and the Dutch Standard 720. The scope of the procedures performed is substantially less than the scope of those performed in our audit of the financial statements.

The Board of Managing Directors is responsible for the preparation of the other information, including the Report of the Board of Directors in accordance with Part 9 of Book 2 of the Dutch Civil Code and other information as required by Part 9 of Book 2 of the Dutch Civil Code.

C. Report on other legal and regulatory requirements

Engagement

We were engaged by the General Meeting as auditor of BASF Finance Europe N.V. on 28 November 2019, as of the audit for financial year 2019.

No prohibited non-audit services

We have not provided prohibited non-audit services as referred to in Article 5(1) of the EU Regulation on specific requirements regarding statutory audit of public-interest entities.



D. Description of responsibilities regarding the financial statements

Responsibilities of the Board of Managing Directors and the Supervisory Board for the financial statements

The Board of Managing Directors is responsible for the preparation and fair presentation of the financial statements in accordance with Part 9 of Book 2 of the Dutch Civil Code. Furthermore, the Board of Managing Directors is responsible for such internal control as the Board of Managing Directors determines is necessary to enable the preparation of the financial statements that are free from material misstatement, whether due to fraud or error.

As part of the preparation of the financial statements, the Board of Managing Directors is responsible for assessing the company's ability to continue as a going concern. Based on the financial reporting framework mentioned, the Board of Managing Directors should prepare the financial statements using the going concern basis of accounting, unless the Board of Managing Directors either intends to liquidate the company or to cease operations, or has no realistic alternative but to do so.

The Board of Managing Directors should disclose events and circumstances that may cast significant doubt on the company's ability to continue as a going concern in the financial statements.

The Supervisory Board is responsible for overseeing the company's financial reporting process.

Our responsibilities for the audit of the financial statements

Our objective is to plan and perform the audit engagement in a manner that allows us to obtain sufficient and appropriate audit evidence for our opinion.

Our audit has been performed with a high, but not absolute, level of assurance, which means we may not detect all material errors and fraud during our audit.

Misstatements can arise from fraud or error and are considered material if, individually or in the aggregate, they could reasonably be expected to influence the economic decisions of users taken on the basis of these financial statements. The materiality affects the nature, timing and extent of our audit procedures and the evaluation of the effect of identified misstatements on our opinion.

We have exercised professional judgement and have maintained professional scepticism throughout the audit, in accordance with Dutch Standards on Auditing, ethical requirements and independence requirements. Our audit included among others:

▶ Identifying and assessing the risks of material misstatement of the financial statements, whether due to fraud or error, designing and performing audit procedures responsive to those risks, and obtaining audit evidence that is sufficient and appropriate to provide a basis for our opinion. The risk of not detecting a material misstatement resulting from fraud is higher than for one resulting from error, as fraud may involve collusion, forgery, intentional omissions, misrepresentations, or the override of internal control.



- ▶ Obtaining an understanding of internal control relevant to the audit in order to design audit procedures that are appropriate in the circumstances, but not for the purpose of expressing an opinion on the effectiveness of the entity's internal control.
- Evaluating the appropriateness of accounting policies used and the reasonableness of accounting estimates and related disclosures made by the Board of Managing Directors.
- Concluding on the appropriateness of the Board of Managing Directors' use of the going concern basis of accounting, and based on the audit evidence obtained, whether a material uncertainty exists related to events or conditions that may cast significant doubt on the entity's ability to continue as a going concern. If we conclude that a material uncertainty exists, we are required to draw attention in our auditor's report to the related disclosures in the financial statements or, if such disclosures are inadequate, to modify our opinion. Our conclusions are based on the audit evidence obtained up to the date of our auditor's report. However, future events or conditions may cause a company to cease to continue as a going concern.
- ► Evaluating the overall presentation, structure and content of the financial statements, including the disclosures.
- Evaluating whether the financial statements represent the underlying transactions and events in a manner that achieves fair presentation.

We communicate with the Supervisory Board regarding, among other matters, the planned scope and timing of the audit and significant audit findings, including any significant findings in internal control that we identify during our audit. In this respect we also submit an additional report to the audit committee in accordance with Article 11 of the EU Regulation on specific requirements regarding statutory audit of public-interest entities. The information included in this additional report is consistent with our audit opinion in this auditor's report.

We provide the Supervisory Board with a statement that we have complied with relevant ethical requirements regarding independence, and to communicate with them all relationships and other matters that may reasonably be thought to bear on our independence, and where applicable, related safeguards.

From the matters communicated with the Supervisory Board, we determine the key audit matters: those matters that were of most significance in the audit of the financial statements. We describe these matters in our auditor's report unless law or regulation precludes public disclosure about the matter or when, in extremely rare circumstances, not communicating the matter is in the public interest.

Amstelveen, 20 March 2020

For and on behalf of BDO Audit & Assurance B.V.,

drs. M.F. Meijer RA

34 AA20-0421